## **Connexions Careers Service Bolton**







"Doing our best to help you achieve your best"

## **Activity Survey 2022**

## Westhoughton

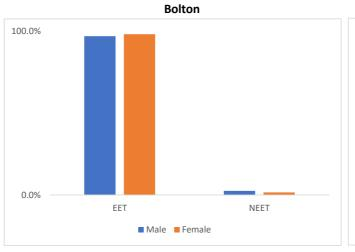


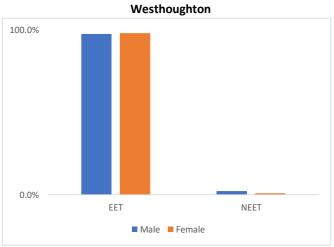
For further information please contact
Bolton Council's Information Management unit: information.analysis@bolton.gov.uk

Destinations of Leavers Page 1

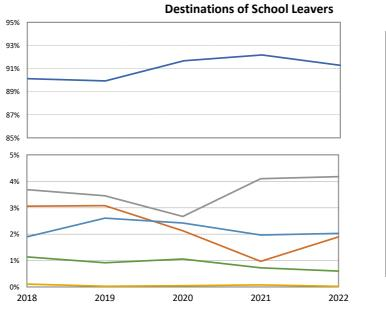
		Bolton					Westhoughton						
Destinations of Leavers		All Pur	oils	Male	es .	Femal	es	All Pup	oils	Male	s	Femal	es
		No	%	No	%	No	%	No	%	No	%	No	%
Full/Part Time Education		3958	91.3%	2047	88.7%	1911	94.2%	219	89.0%	114	85.1%	105	93.8%
Work Based Training		82	1.9%	56	2.4%	26	1.3%	2	0.8%	1	0.7%	1	0.9%
Full Time Employment		181	4.2%	130	5.6%	51	2.5%	20	8.1%	16	11.9%	4	3.6%
Voluntary and Part-time Activities		1	0.0%	1	0.0%	0	0.0%	0	0.0%	0	0.0%	0	0.0%
	EET Total	4222	97.4%	2234	96.8%	1988	98.0%	241	98.0%	131	97.8%	110	98.2%
Unemployed (available to labour market)		70	1.6%	48	2.1%	22	1.1%	2	0.8%	1	0.7%	1	0.9%
Unemployed (not available to labour market)		18	0.4%	9	0.4%	9	0.4%	2	0.8%	2	1.5%	0	0.0%
	NEET Total	88	2.0%	57	2.5%	31	1.5%	4	1.6%	3	2.2%	1	0.9%
Moved out of Contact		19	0.4%	11	0.5%	8	0.4%	1	0.4%	0	0.0%	1	0.9%
No Response		7	0.2%	6	0.3%	1	0.0%	0	0.0%	0	0.0%	0	0.0%
	Other Total	26	0.6%	17	0.7%	9	0.4%	1	0%	0	0.0%	1	0.9%
Survey Total		4336		2308		2028		246		134		112	

## Percentage of EET/NEET 2022





Destinations of School Leavers (5 year trend)	2018	2019	2020	2021	2022
Full/Part Time Education	90.1%	89.9%	91.7%	92.2%	91.3%
Work Based Training	3.1%	3.1%	2.1%	1.0%	1.9%
Full Time Employment	3.7%	3.4%	2.7%	4.1%	4.2%
Voluntary /Part-time Activities	0.1%	0.0%	0.0%	0.1%	0.0%
Unemployed	1.9%	2.6%	2.4%	2.0%	2.0%
Others	1.1%	0.9%	1.1%	0.7%	0.6%





Academic Level Breakdown Page 3

			Bolto	on					Westhou	ghton		
For students in full time education	All Pu	oils	Male	es	Fema	les	All Pu	oils	Male	es .	Femal	les
	No	%	No	%	No	%	No	%	No	%	No	%
GCE A or AS or A2 level	1910	48.3%	989	48.3%	921	48.2%	80	36.5%	41	36.0%	39	37.1%
NVQ Level 3 or equivalent	859	21.7%	417	20.4%	442	23.1%	37	16.9%	17	14.9%	20	19.0%
NVQ Level 2 or equivalent	425	10.7%	213	10.4%	212	11.1%	56	25.6%	29	25.4%	27	25.7%
NVQ Level 1 or equivalent	294	7.4%	186	9.1%	108	5.7%	17	7.8%	12	10.5%	5	4.8%
GCSE course(s)	27	0.7%	8	0.4%	19	1.0%	1	0.5%	0	0.0%	1	1.0%
Other courses followed in full time educ	443	11.2%	234	11.4%	209	10.9%	28	12.8%	15	13.2%	13	12.4%
Total Students	3958		2047		1911		219		114		105	

Bolton Institutions57Bolton College36Bolton Sixth Form College21Greater Manchester InstitutionsBury College4Salford City College - City Campus1Salford City College - Eccles Campus2Salford City College - FutureSkills1	Further Education Undertaken at	Page	4
Bolton Sixth Form College  Greater Manchester Institutions  Bury College Salford City College - City Campus Salford City College - Eccles Campus Salford City College - FutureSkills  1	Bolton Institutions	57	_
Greater Manchester Institutions93Bury College4Salford City College - City Campus1Salford City College - Eccles Campus2Salford City College - FutureSkills1	Bolton College	36	
Bury College 4 Salford City College - City Campus 1 Salford City College - Eccles Campus 2 Salford City College - FutureSkills 1	Bolton Sixth Form College	21	
Bury College 4 Salford City College - City Campus 1 Salford City College - Eccles Campus 2 Salford City College - FutureSkills 1		l	
Salford City College - City Campus  Salford City College - Eccles Campus  Salford City College - FutureSkills  1	Greater Manchester Institutions	93	
Salford City College - Eccles Campus 2 Salford City College - FutureSkills 1	Bury College	4	•
Salford City College - FutureSkills 1	Salford City College - City Campus	1	
	Salford City College - Eccles Campus	2	
	Salford City College - FutureSkills	1	
St John Rigby RC Sixth Form College 1	St John Rigby RC Sixth Form College	1	
The Manchester College - Shena Simon 1	The Manchester College - Shena Simon	1	
Wigan and Leigh College 68	Wigan and Leigh College	68	
Winstanley College 15	Winstanley College	15	
		l .	
Outside Greater Manchester 69	Outside Greater Manchester	69	_
Army 1	Army	1	•
Blackpool & Fylde College 1	Blackpool & Fylde College	1	
Myerscough College 6	Myerscough College	6	
Runshaw College 60	Runshaw College	60	
USA 1	USA	1	

Page

	Full Time Education	219					
	School sixth-form	1					
	Sixth-form college	37					
	Further education	181					
	Higher Education	0					
	Other post-16 education	0					
	Special Post-16 Institution	0					
	Custodial Institution (Juvenile Offender)	0					
	Full Time Training	2					
MEETING THE DUTY	ESFA funded work-based learning	0	93.1%				
TO PARTICIPATE	Other training (for example, non-ESFA funded private training organisations)	2					
	Traineeship	0					
	Supported Internship	0					
	Apprenticeship	8					
	Apprenticeship	8					
	Employment with Study	0					
	Full-time employment with study (regulated qualification)	0					
	Self Employed with Study (regulated qualification)	0					
	Work not for reward with study (regulated qualification)	0					
	Working towards participation	0					
MOBKING TOWARDS	Re-engagement provision	0	0.0%				
WORKING TOWARDS	Start date agreed (RPA compliant)	0	0.070				
	Temporary break from learning	2					
TEMP BREAK FROM	Teenage parents	0	0 8%				
LEARNING	Illness	2					
LEAKINING	Pregnancy	0					
	Employment without Training	12					
	Employment without training	8					
	Employment with training (other)	4					
	Temporary Employment	0					
	Self Employed	0					
	Not Settled (active in the labour market)	2					
	Part-time Education	0					
	Part-time employment	0					
	Start date agreed (other)	0					
	Working not for reward	0					
NOT DARTICIDATING	-	0	6.1%				
NOTPARTICIPATING	Not ready for work or learning	_	0.1%				
	Seeking employment, education or training	2					
	Not Settled (not active in the labour market)  0						
	Not Available - young carer	0					
	Not Available - religious grounds	0					
	Unlikely to ever become economically active	0					
	Not Available - other reason	0					
	Current Activity not established	1					
	Current situation not known	1					
	Cannot be contacted – no current address	0					
	Refused to disclose activity	0					
	2022 Year 11 Cohort Total	246					